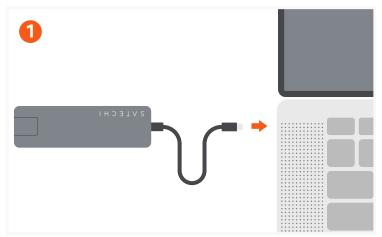
QUICK GUIDE

7-IN-1 USB-C SLIM MULTIPORT ADAPTER WITH ETHERNET

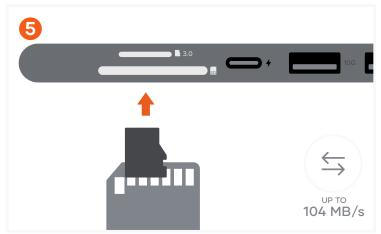


Connect the adapter to a compatible host device. LED indicator would turn on once connected.



Insert RJ45 Ethernet cable to the adapter's Gigabit Ethernet port.

Supports up to 1 Gbps.

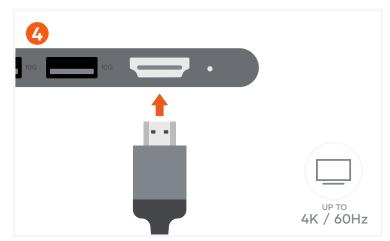


Insert micro/SD cards into adapter's card reader slots. Cards can be read simultaneously.
Supports UHS-I read/write speeds.



Connect USB-C charging cable to the adapter's USB-C PD charging port - up to 100W (15W used for operation). Does not support video output.

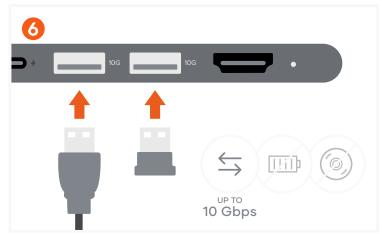
Does not support CD/ DVD Drives or Apple SuperDrive.



Connect HDMI cable from the adapter to a 4K HDMI-equipped display.

Up to 4K at 60Hz.

Only supports direct HDMI connections.



Connect up to two USB-A peripherals or devices for data transfer - up to 10 Gbps.

Does not support charging or CD readers including the Apple SuperDrive.